

# Numicon Teaching Handbooks User Guide

What do you want to find out?

How to find activities

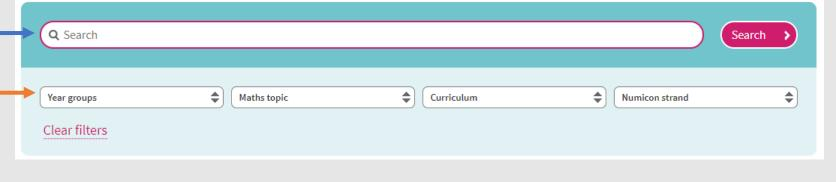
What's in an activity?

#### How to find activities



Search: you can type any key words you are looking for into the search bar. You can also use the search box to look for specific activities — as you type, you will see suggestions appearing as a drop-down menu below the search box. Click on one of these to find that activity.

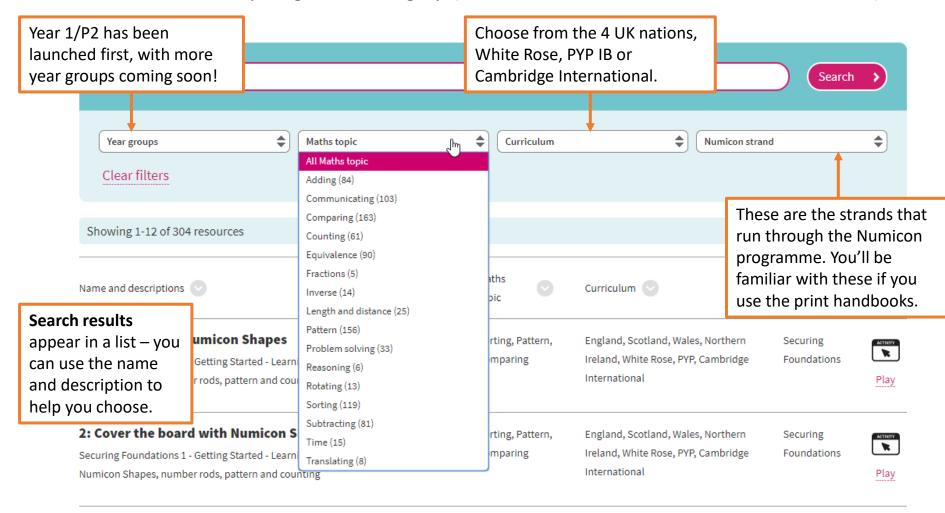
You can refine your search results using the drop-down menus (filters) or start with the filters.



Filters: there are 4 filters (drop-down menus) you can use to narrow down what you are looking for.

#### How to use the filters

Click on any filter to open up the drop-down menu. Select an item to see everything in that category. (You can see the number of activities in brackets.)



## What's in an activity?



On the following pages you will find a walkthrough of one activity. Activities are laid out with tabs so you can easily move between sections:

<u>Intro</u> Quick overview of what children will learn, items you'll need and words to use in conversation.

<u>Links</u> Resources to download including a starter image, assessment, practice and homework activities.

**Steps** Each lesson is broken down into small steps that you can follow along the tabs.

<u>Video</u> Short videos are provided to give you PD support where needed. You can play the video directly in the activity screen.

This gives you ideas for extra practice activities.

#### Intro tab

7: 'How many more?' with number rods

**Quit act** 

Words and phrases to use in conversation with children during this activity.

Intro

Links

L

.

.

Video

+

Learning opportunities:

- To learn how to find differences between small numbers without counting.
- To understand 'how many more?' as a way to find an answer to a subtracting problem.
- To solve difference problems in a data handling situation.

This details what children will have the opportunity to learn during the activity. This list helps you decide if the activity is right for your class.

Terms for children to use:

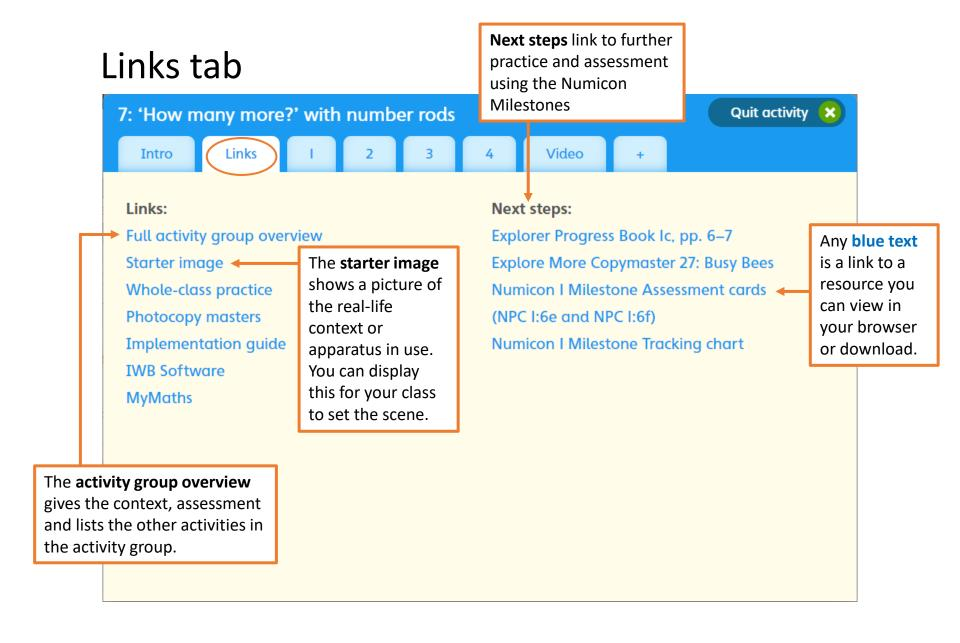
numicon 🏖

greater than, less than, subtract, difference, the difference between, how many more?, how much more?, equals, pattern, similar, different, subtracting symbol

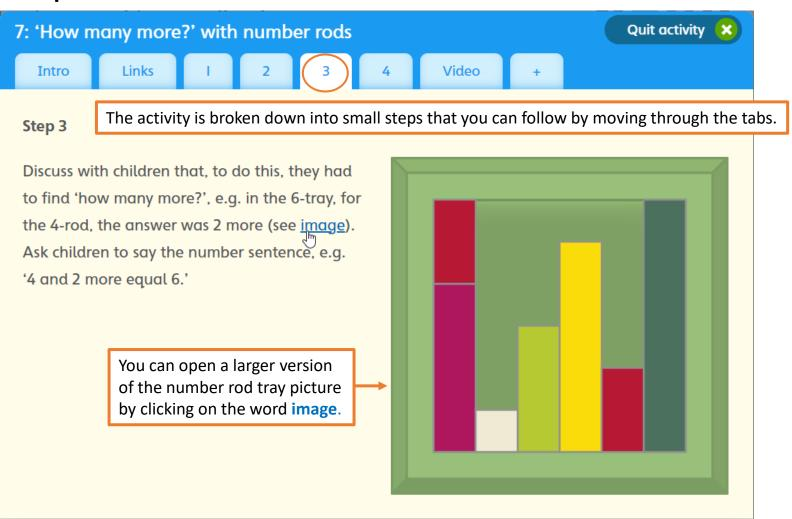
Have ready:

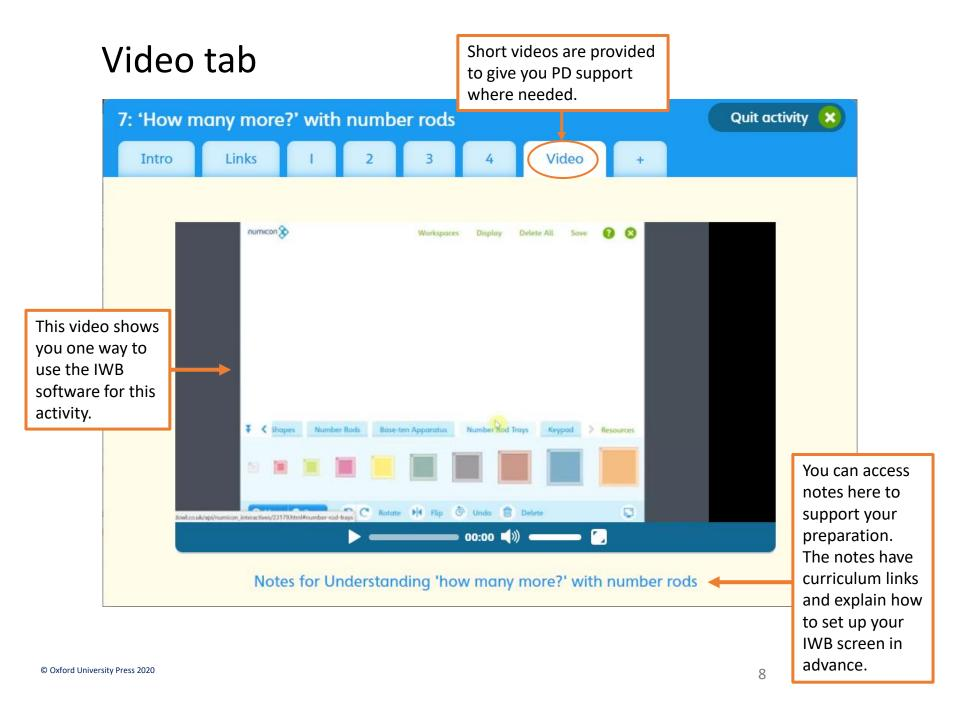
- Numicon Number Rod 2–10 Trays
- Number rods

Items you will need to do this activity. You can always use the IWB Software to present manipulatives (see Links tab).

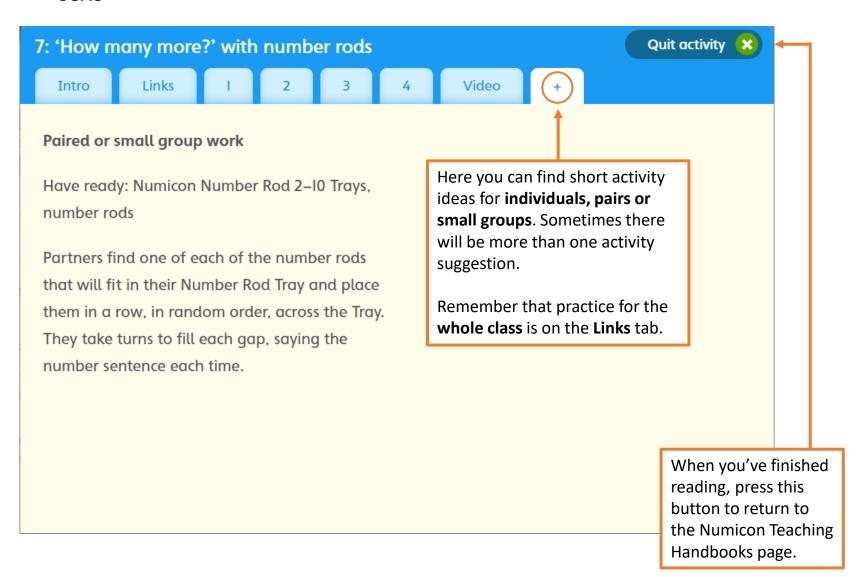


### Step tab





#### + tab



## Looking for the next activity

After closing an activity, you will return to your search results on the <u>Numicon Teaching Handbooks</u> page. You can select another activity from the list, change the filters or search again to look for more lessons.

